



Alfa Laval CB60 / CBH60 / CBP60

Brazed plate heat exchanger

Introduction

Alfa Laval CB brazed plate heat exchangers provide efficient heat transfer with a small footprint.

Applications

- HVAC heating and cooling
- Refrigeration
- Oil cooling
- Industrial heating and cooling

Benefits

- Compact
- Easy to install
- Self-cleaning
- Low level of service and maintenance is required
- All units are pressure and leak tested
- · Gasket free

Design

The brazing material seals and holds the plates together at the contact points ensuring optimal heat transfer efficiency and pressure resistance. Using advanced design technologies and extensive verification guarantees the highest performance and longest possible service life.

Different pressure ratings are available for different needs.

The unit can be supplied with a refrigerant distribution system for optimal evaporator performance.

Based on standard components and a modular concept, each unit is custom-built to meet the specific requirements of each individual installation.

Examples of connections









External thread

Internal thread

Soldering

Welding



Technical data

| Standard materials | |
|--------------------|-----------------|
| Cover plates | Stainless steel |
| Connections | Stainless steel |
| Plates | Stainless steel |
| Brazing filler | Copper |

Dimensions and weight

| Dimensions and weig | ıht ¹ |
|--------------------------|--|
| A measure (mm) | CB, CBH: 13 + (2.32 * n) |
| | CBP: 15 + (2.32 * n) |
| A measure (inches) | CB, CBH: 0.51 + (0.09 * |
| | n) ² |
| | CBP: 0.59 + (0.09 * n) |
| Weight (kg) ³ | CB, CBH: 2.1 + (0.18 * n) ² |
| | CBP: 2.26 + (0.18 * n) |
| Weight (lb) ³ | CB, CBH: 4.63 + (0.40 * |
| | n) |
| | CBP: 4.98 + (0.40 * n) |

¹ n = number of plates

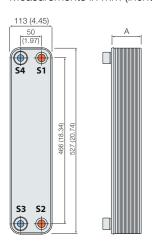
³ Excluding connections

| Standard data | | |
|--|----------------|--|
| Volume per channel, litres (gal) | 0.103 (0.0272) | |
| Max. particle size, mm (inch) | 1 (0.039) | |
| Max. flowrate ¹ m ³ /h (gpm) | 14 (61.6) | |
| Flow direction | Parallel | |
| Min. number of plates | 4 | |
| Max. number of plates | 150 | |
| | | |

¹ Water at 5 m/s (16.4 ft/s) (connection velocity)

Dimensional drawing

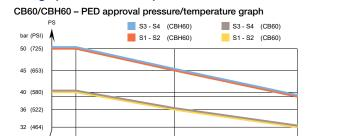
Measurements in mm (inches)

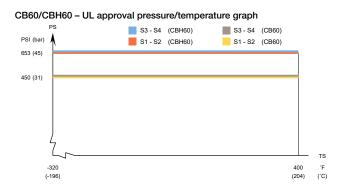




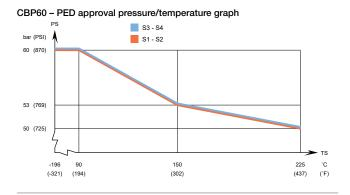
Design pressure and temperature

(-321)





(437)



Designed for full vacuum.

Alfa Laval plate heat exchangers are available with a wide range of pressure vessel approvals. Please contact your Alfa Laval representative for more information.

NOTE: Values above are to be used as an indication. For exact values, please use the drawing generated by the Alfa Laval configurator or contact your local Alfa Laval representative.

This document and its contents are subject to copyrights and other intellectual property rights owned by Alfa Laval Corporate AB. No part of this document may be copied, re-produced or transmitted in any form or by any means, or for any purpose, without Alfa Laval Corporate AB's prior express written permission. Information and services provided in this document are made as a benefit and service to the user, and no representations or warranties are made about the accuracy or suitability of this information and these services for any purpose. All rights are reserved.

CHE00026-5-EN-GB © Alfa Laval Corporate AB

² Excluding reinforcement